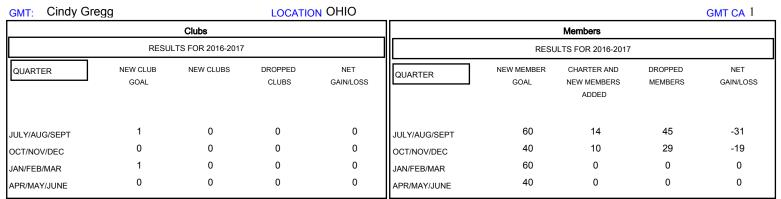
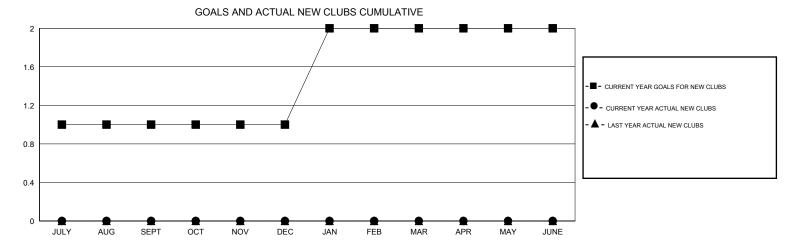


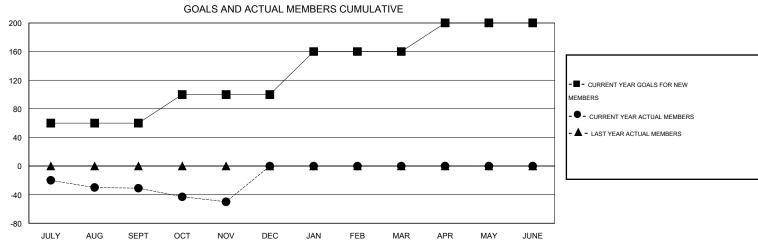
## MONTHLY MEMBERSHIP PROGRESS REPORT

## District 13 OH2

Results as of: 11/30/2016







DROPPED CLUBS: 0		16 CLUBS OF 55 ADDED 1 OR MORE NEW MEMBERS	GENDER DISTRIBUTION   MALE 1,390 (75.71%)   FEMALE 446 (24.29%)		
DROPPED MEMBERS					
DECEASED	21	ASSESSMENT DATA			351
CLUB CANCELLED	0		FAMILY UNIT MEMBERS		
OTHER	53		HEAD OF HOUSEHOLD		172
TOTAL	74		NON-HEAD OF HOUSEHOLD		179